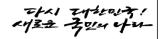




## **Press Release**



Embargo 8:00A.M., December 3, 2024 Release Date 7:30A.M., December 3, 2024

# Consumer Price Index

in November 2024

Cantaat	Deputy Director General for	Contact Person		(042-481-2530)
Contact Division	Short-term Economic Statistics Price Statistics Division		Baek, Jeeseon	

## Consumer Price Index: November 2024

- ☐ The Consumer Price Index was 114.40(2020=100) in November 2024.

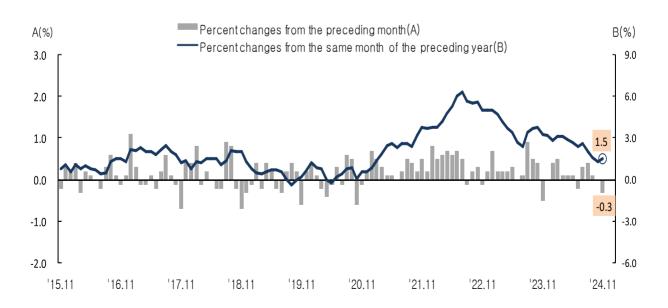
  The index decreased 0.3 percent from the preceding month and rose
  1.5 percent from the same month of the previous year.
- The index excluding food and energy was 111.44 in November 2024.
   The index remained unchanged from the preceding month and rose 1.9 percent from the same month of the previous year.

#### < The Current Trend of Consumer Price Index >

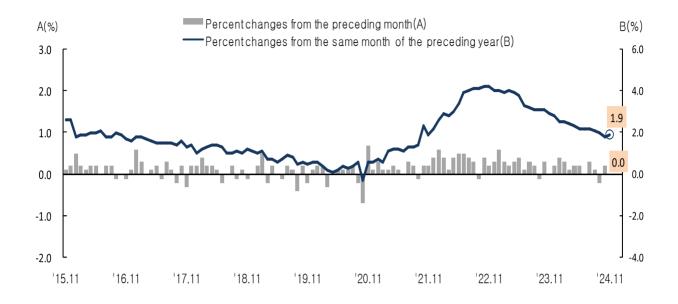
(2020=100, %)

		2024							
		Apr.	May	Jun.	Jul.	Aug.	Sep.	Oct.	Nov.
All	All items		114.10	113.84	114.13	114.54	114.65	114.69	114.40
	Percent changes from the preceding month	0.1	0.1	-0.2	0.3	0.4	0.1	0.0	-0.3
	Percent changes year on year	2.9	2.7	2.4	2.6	2.0	1.6	1.3	1.5
Exc	Excluding food and energy		110.91	110.95	111.27	111.40	111.18	111.39	111.44
	Percent changes from the preceding month	0.2	0.2	0.0	0.3	0.1	-0.2	0.2	0.0
	Percent changes year on year	2.3	2.2	2.2	2.2	2.1	2.0	1.8	1.9

#### < All items Inflation Rates >



#### < All items(Excluding food and energy) Inflation Rates >



- ☐ The Consumer Price Index by expenditure category in November 2024 was below.
- The index for Alcoholic beverages and tobacco, Clothing and footwear, Health, Transport, Education, Restaurants and hotels, and Miscellaneous goods and services increased 0.1 percent, 0.6 percent, 0.1 percent, 1.0 percent, 0.1 percent, 0.2 percent, and 0.1 percent respectively from the preceding month.
- The index for Food and non-alcoholic beverages, Furnishings, household equipment & routine maintenance, and Recreation and culture decreased 2.6 percent, 0.4 percent, and 0.5 percent from the preceding month.
- The index for Housing, water, electricity, gas and other fuels, and Communication remained unchanged from the preceding month.

### < Consumer Price Index by expenditure category >

(Not seasonally adjusted)

(2020=100, %)

			NI -		000	Name and a second		
			November 2023			November 2024		
	Number of Items	Weights	Index	Percent changes from the preceding month	Percent changes year on year	Index	Percent changes from the preceding month	Percent changes year on year
All items	458	1000.0	112.68	-0.5	3.3	114.40	-0.3	1.5
Food and non-alcoholic beverages	140	142.0	119.80	-2.5	6.5	121.32	-2.6	1.3
Alcoholic beverages and tobacco	7	15.8	104.81	1.1	1.8	104.81	0.1	0.0
Clothing and footwear	25	49.6	113.50	1.1	6.1	115.48	0.6	1.7
Housing, water, electricity, gas and other fuels	15	171.6	113.58	-0.1	2.9	115.48	0.0	1.7
Furnishings, household equipment & routine maintenance	50	45.6	113.42	-0.3	4.6	114.99	-0.4	1.4
Health	34	84.0	102.80	0.2	1.7	104.56	0.1	1.7
Transport	33	110.6	114.98	-2.0	-0.4	113.69	1.0	-1.1
Communication	6	46.6	101.23	0.0	0.3	101.32	0.0	0.1
Recreation and culture	47	62.9	107.24	-0.4	2.9	108.15	-0.5	0.8
Education	20	73.9	104.48	-0.1	2.0	106.63	0.1	2.1
Restaurants and hotels	44	144.7	118.38	0.2	4.6	121.87	0.2	2.9
Miscellaneous goods and services	37	52.7	115.27	0.0	4.4	120.20	0.1	4.3